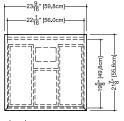
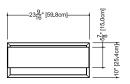


# Wall-mount vanity M 2410 WM - 1 drawer - 24" length

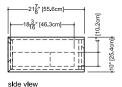
21 7/8" depth x 23 9/16" length x 10" height – 557 x 598 x 254 mm



plan vlew



front vlew



#### I finishes and colors

### oak

natural wenge white black stone harbour grey coffee bean smoked

#### walnut

natural natural no calico chocolate

### premium wood

torrified eucalyptus mozambique

### matte lacquer\*

white stone harbour grey black

#### high gloss lacquer\*\*

white

- 45 degree bevel cuts precluding the need for drawer hardware
- All natural wood veneer
- AWI rated level 5 marine grade finish for moisture resistance and durability (industry's highest finishing class)
- Finished vanity interiors in addition to front and sides
- Solid maple dovetailed drawer
- Slow closing ball bearing glides
- Vanity top comes fully finished. Can be pre-cut at factory, upon request, if ordered with a vcs/vovs sink.

### I Special wall preparation recommendations:

the distance between studs should not exceed 16". Each stud should be reinforced vertically by 2"x 3" wooden studs and horizontally with 2"x 6" wooden studs at a height of 30" all along the width of the vanity.

#### \*ATTENTION: Vessel sink not recommended with this finish

### Drawers configuration



Horseshoe

WETSTYLE cannot be held responsible for any technical errors and reserves the right to make revisions without notice.

The manufacturer accepts ¼" (6.35mm) variance.

Approximate measurement.

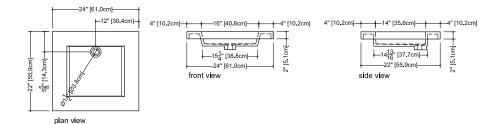


<sup>\*\*</sup>ATTENTION: High-Gloss finish on sides and drawer facade only. Bottom and interior in white mat. This finish should only be ordererd with an integrated countertop (vessel sink not recommended)

# Compatible Integrated Countertop for M 2410 WM vanity (countertop sold separately)

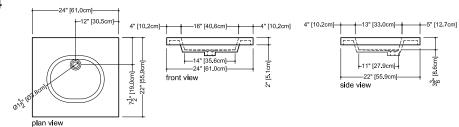
Cube Collection Lavatories\_22" depth x 24" length x 2" height - 559 x 610 x 51 mm

**VCS 24** 



Ove Collection Integrated Countertop\_22" depth x 24" length x 2" height - 559 x 610 x 51 mm

**VOVS 24** 



Also compatible with the following WETSTYLE vessel sink models:

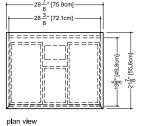
VBE821A, VC815A, VC821A, VOV815A, VOV821A, VCR821A, VTP821A

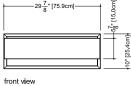


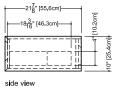


# Wall-mount vanity M 3010 WM - 1 drawer - 30" length

21 7/8" depth x 29 7/8" length x 10" height - 557 x 759 x 254 mm







#### I finishes and colors

#### oak

natural wenge white black stone harbour grey coffee bean smoked

### walnut

natural natural no calico chocolate

#### premium wood

torrified eucalyptus mozambique

### matte lacquer\*

stone harbour grey black

#### high gloss lacquer\*\*

white

- 45 degree bevel cuts precluding the need for drawer hardware
- All natural wood veneer
- AWI rated level 5 marine grade finish for moisture resistance and durability (industry's highest finishing class)
- Finished vanity interiors in addition to front and sides
- Solid maple dovetailed drawer
- Slow closing ball bearing glides
- Vanity top comes fully finished. Can be pre-cut at factory, upon request, if ordered with a vcs sink.

### I Special wall preparation recommendations:

the distance between studs should not exceed 16". Each stud should be reinforced vertically by 2"x 3" wooden studs and horizontally with 2"x 6" wooden studs at a height of 30" all along the width of the vanity.

#### \*ATTENTION: Vessel sink not recommended with this finish

## Drawers configuration



Horseshoe

WETSTYLE cannot be held responsible for any technical errors and reserves the right to make revisions without notice.

The manufacturer accepts ¼" (6.35mm) variance.

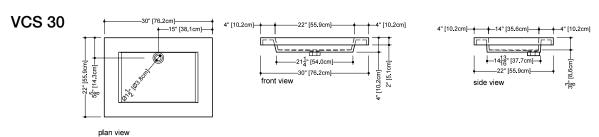
Approximate measurement.



<sup>\*\*</sup>ATTENTION: High-Gloss finish on sides and drawer facade only. Bottom and interior in white mat. This finish should only be ordererd with an integrated countertop (vessel sink not recommended)

# Compatible Integrated Countertop for M 3010 WM vanity (countertop sold separately)

Cube Collection Lavatories\_22" depth x 30" length x 2" height - 559 x 762 x 51 mm



# Also compatible with the following WETSTYLE vessel sink models:

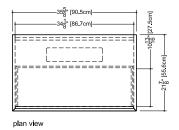
VTP821A, VCR815A, VBE821A, VC815A, VC821A, VOV815A, VOV821A

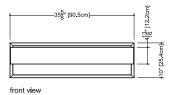


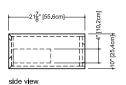


# Wall-mount vanity M 3610 WM - 1 drawer - 36" length

21 7/8" depth x 35 5/8" length x 10" height - 557 x 905 x 254 mm







#### I finishes and colors

#### oak natural wenge white black stone harbour grey coffee bean

walnut natural natural no calico chocolate

smoked

### premium wood

torrified eucalyptus mozambique

### matte lacquer\*

stone harbour grey black

### high gloss lacquer\*\*

- white
- \*ATTENTION: Vessel sink not recommended with this finish
- \*\*ATTENTION: High-Gloss finish on sides and drawer facade only. Bottom and interior in white mat. This finish should only be ordererd with an integrated countertop (vessel sink not recommended)

- 45 degree bevel cuts precluding the need for drawer hardware
- All natural wood veneer
- AWI rated level 5 marine grade finish for moisture resistance and durability (industry's highest finishing class)
- Finished vanity interiors in addition to front and sides
- Solid maple dovetailed drawer
- Drawer divider
- Slow closing ball bearing glides
- Vanity top comes fully finished. Can be pre-cut at factory, upon request, if ordered with a vcs/vovs sink.
- I Special wall preparation recommendations:

the distance between studs should not exceed 16". Each stud should be reinforced vertically by 2"x 3" wooden studs and horizontally with 2"x 6" wooden studs at a height of 30" all along the width of the vanity.

### **Drawers configuration**

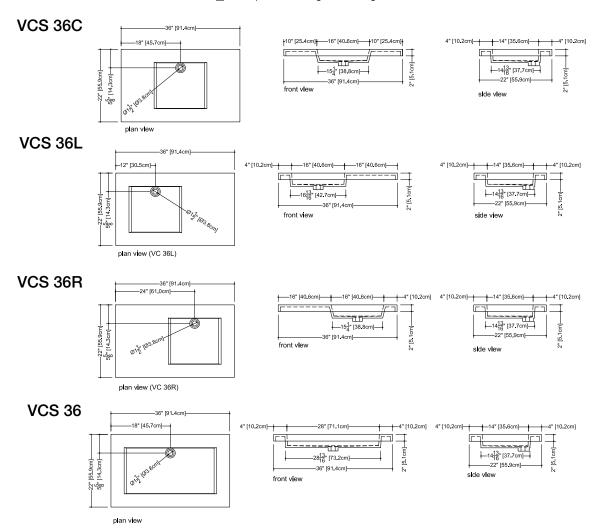


WETSTYLE cannot be held responsible for any technical errors and reserves the right to make revisions without notice.

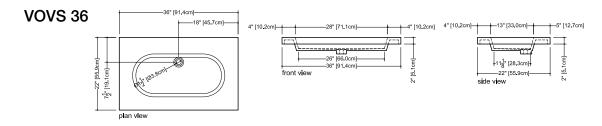


# Compatible Integrated Countertop for M 3610 WM vanity (countertop sold separately)

Cube Collection Lavatories\_22" depth x 36" length x 2" height - 559 x 914 x 51 mm



Ove Collection Lavatories\_22" depth x 36" length x 2" height - 559 x 914 x 51 mm



## Also compatible with the following WETSTYLE vessel sink models:

VBE821A, VC815A, VC821A, VOV815A, VOV821A, VCR821A, VTP821A

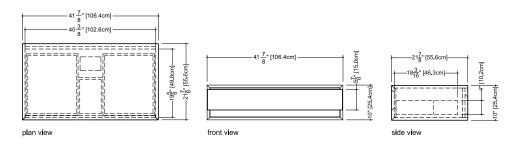
WETSTYLE cannot be held responsible for any technical errors and reserves the right to make revisions without notice.





# Wall-mount vanity M 4210 WM - 1 drawer - 42" length

21 7/8" depth x 41 7/8" length x 10" height – 557 x 1064 x 254 mm



#### I finishes and colors

#### oak natural wenge

white black stone harbour grey coffee bean smoked

#### walnut

natural natural no calico chocolate

### premium wood

torrified eucalyptus mozambique

### matte lacquer\*

white stone harbour grey black

#### high gloss lacquer\*\*

white

- $\blacksquare$  45 degree bevel cuts precluding the need for drawer hardware
- All natural wood veneer
- AWI rated level 5 marine grade finish for moisture resistance and durability (industry's highest finishing class)
- Finished vanity interiors in addition to front and sides
- Solid maple dovetailed drawer
- Slow closing ball bearing glides
- Vanity top comes fully finished. Can be pre-cut at factory, upon request, if ordered with a vcs sink.

### I Special wall preparation recommendations:

the distance between studs should not exceed 16". Each stud should be reinforced vertically by 2"x 3" wooden studs and horizontally with 2"x 6" wooden studs at a height of 30" all along the width of the vanity.

### Drawers configuration



Horseshoe

 $^{\ast}$  ATTENTION: Vessel sink not recommended with this finish

\*\*ATTENTION: High-Gloss finish on sides and drawer facade only.

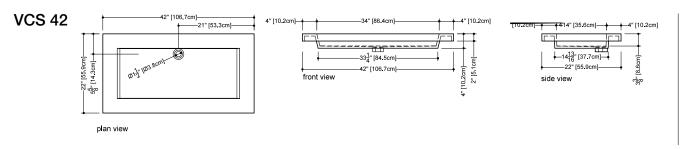
Bottom and interior in white mat. This finish should only be ordered with an integrated countertop (vessel sink not recommended)

WETSTYLE cannot be held responsible for any technical errors and reserves the right to make revisions without notice.



# Compatible Integrated Countertop for M 4210 WM vanity (countertop sold separately)

Cube Collection Lavatories\_22" depth x 42" length x 2" height - 559 x 1069 x 51 mm



# Also compatible with the following WETSTYLE vessel sink models:

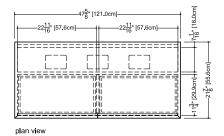
VTP821A, VCR821A, VBE821A, VC815A, VC821A, VC836A, VOV815A, VOV821A

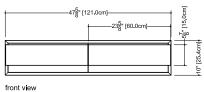


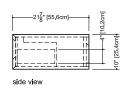


# Wall-mount vanity M 4810 WM - 2 drawers - 48" length

21 7/8" depth x 47 5/8" length x 10" height - 556 x 1210 x 254 mm







#### I finishes and colors

oak natural wenge white black stone harbour grey coffee bean smoked

chocolate

natural white natural no calico

walnut high gloss lacquer\*\*

premium wood

matte lacquer\*

black

stone harbour grey

mozambique

torrified eucalyptus

\*ATTENTION: Vessel sink not recommended with this finish

\*\*ATTENTION: High-Gloss finish on sides and drawer facade only. Bottom and interior in white mat. This finish should only be ordererd with an integrated countertop (vessel sink not recommended)

- 45 degree bevel cuts precluding the need for drawer hardware
- All natural wood veneer
- AWI rated level 5 marine grade finish for moisture resistance and durability (industry's highest finishing class)
- Finished vanity interiors in addition to front and sides
- Solid maple dovetailed drawers
- Drawer divider
- Slow closing ball bearing glides
- Vanity top comes fully finished. Can be pre-cut at factory, upon request, if ordered with a vcs/vovs sink.
- I Special wall preparation recommendations:

the distance between studs should not exceed 16". Each stud should be reinforced vertically by 2"x 3" wooden studs and horizontally with 2"x 6" wooden studs at a height of 30" all along the width of the vanity.

### **Drawers configuration**



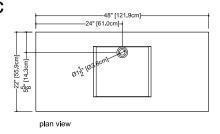
WETSTYLE cannot be held responsible for any technical errors and reserves the right to make revisions without notice.

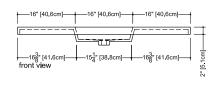


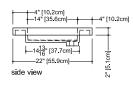
# Compatible Integrated Countertop for M 4810 WM vanity (countertop sold separately)

# Cube Collection Integrated Lavatories\_22" depth x 48" length x 2" height - 559 x 1219 x 51 mm

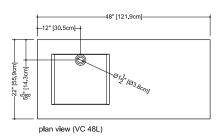
## **VCS 48C**



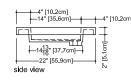




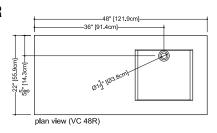
## **VCS 48L**

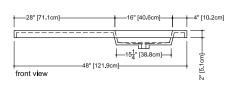


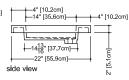




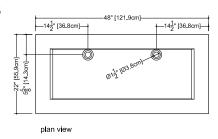
## **VCS 48R**

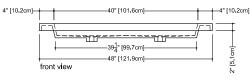


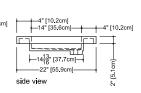




### **VCS 48**



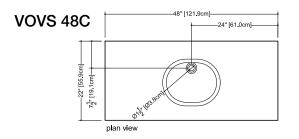


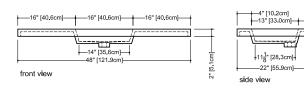


WETSTYLE cannot be held responsible for any technical errors and reserves the right to make revisions without notice.

# Compatible Integrated Countertop for M 4810 WM vanity (countertop sold separately)

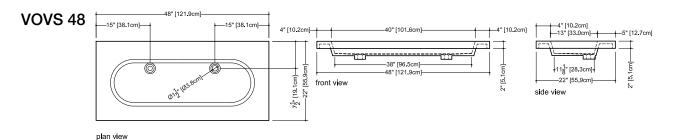
Ove Collection Lavatories\_22" depth x 48" length x 2" height - 559 x 1219 x 51 mm





+-5" [12.7cm]

2" [5.1cm]-



# Also compatible with the following WETSTYLE vessel sink models:

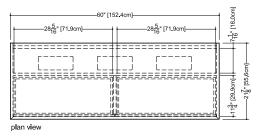
VBE821A, VBE836A, VC815A, VC821A, VC836A, VOV815A, VOV821A, VOV836A, VCR821A, VTP821A

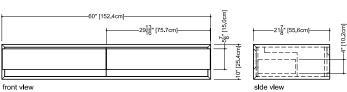
www.WETSTYLE.COM - Montreal - Canada
Tel. 1 888.536.9001 - service@wetstyle.com



# Wall-mount vanity M 6010 WM - 2 drawers - 60" length

21 7/8" depth x 60" length x 10" height - 556 x 1524 x 254 mm





#### I finishes and colors

oak natural wenge white black stone harbour grey coffee bean

smoked black

walnut natural natural no calico chocolate

matte lacquer\*

torrified eucalyptus

premium wood

mozambique

stone harbour grey

high gloss lacquer\*\* white

- \*ATTENTION: Vessel sink not recommended with this finish
- \*\*ATTENTION: High-Gloss finish on sides and drawer facade only. Bottom and interior in white mat. This finish should only be ordererd with an integrated countertop (vessel sink not recommended)

- $\blacksquare$  45 degree bevel cuts precluding the need for drawer hardware
- All natural wood veneer
- AWI rated level 5 marine grade finish for moisture resistance and durability (industry's highest finishing class)
- Finished vanity interiors in addition to front and sides
- Solid maple dovetailed drawers
- Drawer divider
- Slow closing ball bearing glides
- Vanity top comes fully finished. Can be pre-cut at factory, upon request, if ordered with a vcs/vovs sink.
- I Special wall preparation recommendations:

the distance between studs should not exceed 16". Each stud should be reinforced vertically by 2"x 3" wooden studs and horizontally with 2"x 6" wooden studs at a height of 30" all along the width of the vanity.

### **Drawers configuration**



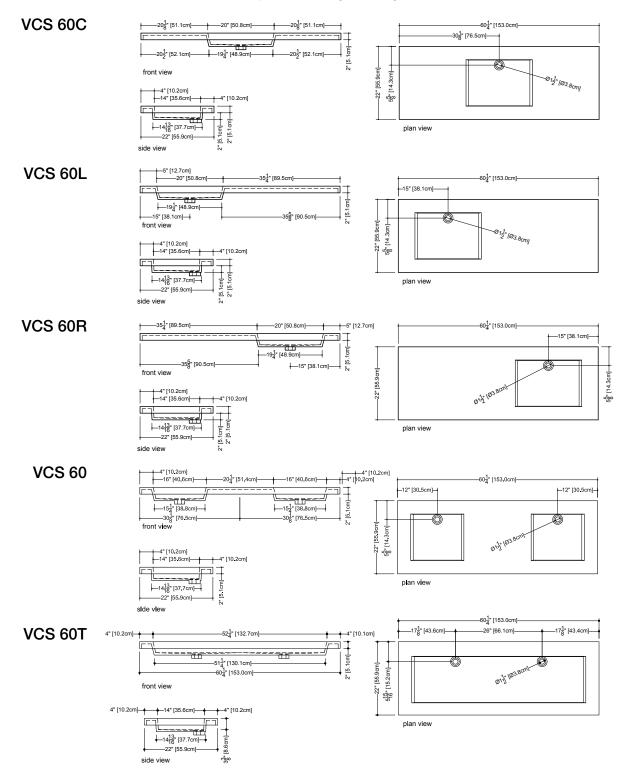
3/4 deep

WETSTYLE cannot be held responsible for any technical errors and reserves the right to make revisions without notice.



## Compatible Integrated Countertop for M 6010 WM vanity (countertop sold separately)

Cube Collection Lavatories\_22" depth x 60 1/4" length x 2" height - 559 x 1530 x 51 mm



## Also compatible with the following WETSTYLE vessel sink models:

VBE821A, VBE836A, VC815A, VC821A, VC836A, VC848A, VOV815A, VOV821A, VOV836A, VOV848A, VCR821A, VTP821A

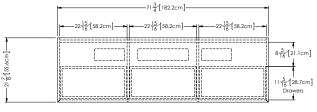
WETSTYLE cannot be held responsible for any technical errors and reserves the right to make revisions without notice.



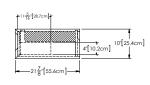


# Wall-mount vanity M 7210 WM - 3 drawers - 72" length

21 7/8" depth x 72" length x 10" height - 556 x 1829 x 254 mm



23<sup>11</sup>/<sub>16</sub>"[60.2cm] 6"[15.2cm] 71 3 [ 182.2cm ] front view



side view

#### I finishes and colors

oak natural wenge white black stone harbour grey coffee bean

walnut natural natural no calico

smoked

chocolate

premium wood

torrified eucalyptus mozambique

matte lacquer\*

white stone harbour grey black

high gloss lacquer\*\*

white

\*ATTENTION: Vessel sink not recommended with this finish

\*\*ATTENTION: High-Gloss finish on sides and drawer facade only. Bottom and interior in white mat. This finish should only be ordererd with an integrated countertop (vessel sink not recommended)

- $\blacksquare$  45 degree bevel cuts precluding the need for drawer hardware
- All natural wood veneer
- AWI rated level 5 marine grade finish for moisture resistance and durability (industry's highest finishing class)
- Finished vanity interiors in addition to front and sides
- Solid maple dovetailed drawers
- Drawer divider
- Slow closing ball bearing glides
- Vanity top comes fully finished. Can be pre-cut at factory, upon request, if ordered with a vcs/vovs sink.
- I Special wall preparation recommendations:

the distance between studs should not exceed 16". Each stud should be reinforced vertically by 2"x 3" wooden studs and horizontally with 2"x 6" wooden studs at a height of 30" all along the width of the vanity.

### **Drawers configuration**



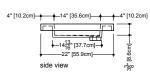
WETSTYLE cannot be held responsible for any technical errors and reserves the right to make revisions without notice.

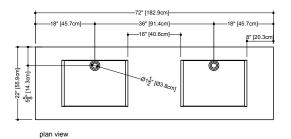


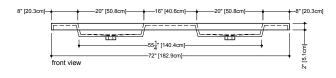
# Compatible Integrated Countertop for M 7210 WM vanity (countertop sold separately)

## Cube Collection Lavatories\_22" depth x 72" length x 2" height - 559 x 1829 x 51 mm

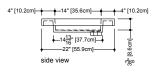
## **VCS 72**

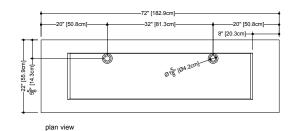


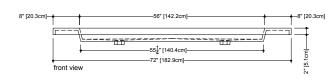




### **VCS 72T**







# Also compatible with the following WETSTYLE vessel sink models:

VBE821A, VBE836A, VC815A, VC821A, VC836A, VC848A, VOV815A, VOV821A, VOV836A, VOV848A, VCR821A, VTP821A

